

Carabid Fauna of Cheju Island, Korea (Insecta, Coleoptera)

Yahiro, Katsuro

Lee, Chang Eon

<https://doi.org/10.5109/2593>

出版情報 : ESAKIA. 35, pp.227-238, 1995-01-31. Entomological Laboratory, Faculty of Agriculture, Kyushu University

バージョン :

権利関係 :



Carabid Fauna of Cheju Island, Korea (Insecta, Coleoptera)^{1),2)}

Katsuro YAHIRO

Entomological Laboratory, Faculty of Agriculture,
Kyushu University, Fukuoka, 812 Japan

and

Chang Eon LEE

615-2, Hyo Mok 2 Dong, Dong Gu, Taegu 701-032, Korea

Abstract. A total of 37 species of Carabidae are recorded from the Cheju Island on the material taken in 1990, including 13 species new to its fauna.

Introduction

Study on the carabid fauna of Cheju Island was initiated by Tatum (1847), who described a new taxon of the Carabini. Thence, Lapouge (1911) described 3 species, Okamoto (1924) recorded 3 species, Breuning (1927) reported 1 species, Mori (1928) reported 1 species, Cho (1963) enumerated 26 species, anonym (1968) listed 7 species, Seok (1970) assembled the records of 27 species, Komiya (1971) listed 7 species, Lee and Kwon (1974) reported 3 species, Nakane (1977) reported 6 species, Kwon and Lee (1984) revised the Carabinae of Korea, Habu (1985) described 2 new species of the genus *Pterostichus* and made a list of Carabidae, Lee, Kim & Kim (1985) reported 58 species, Kwon and Lee (1986) enumerated 70 species from this island in his list of Korean Caraboidea, Paik (1988) added 17 species, Imura and Kezuka (1992) reviewed Carabina, and a total of 95 species of Carabidae have been known to occur on this island up to the present.

Present material taken in 1990 comprises 37 species, of which 13 species are new to the fauna of this island.

-
- 1) Results from the Korea-Japan Co-operative Science Program on "The Evolution and Biogeography of the Insects in the East Asia". No. 25.
 - 2) Contribution from the Entomological Laboratory, Faculty of Agriculture, Kyushu University, Fukuoka (Ser. 4, No. 84).

Family CARABIDAE

Subfamily CARABINAE

1. *Damaster (Coptolabrus) smaragdinus monilifer* (Tatum, 1847)

(Fig. 1A)

Specimens examined: 1 male 9 females, Yongshil, 23-25. vii. 1990, K. Yahiro leg.; 1 male 1 female, Cheju Junior College, Cheju City, 19. v. 1990, S. Nomura leg.; 2 females, same locality as above, 20. v. 1990, M. T. Chûjô leg.; 1 male 1 female, Ora-dong, 21. v. 1990, S. Nomura leg.; 2 females, same locality as above, 23. vii. 1990, S. Nomura leg.; 1 female, same locality as above, 28. vii. 1990, S. Nomura leg.; 1 male, Songsan, 19. v. 1990, K. Morimoto leg.; 1 female, Chungmun, 18. v. 1990, K. Morimoto leg.

Distribution. Korea (Cheju Is.).

2. *Damaster (Coptolabrus) jankowskii quelpartianus* (Breuning, 1937)

(Fig. 1B)

Specimens examined: 10 males 12 females, Yongshil, 23-25. vii. 1990, K. Yahiro leg.; 1 male, same locality as above, 27. vii. 1990, M. T. Chûjô leg.; 2 females, Kaewol Bridge, 20. v. 1990, S. Nomura leg.

Distribution. Korea (Cheju Is.).

3. *Hemicarabus (Hemicarabus) tuberculosus* (Dejean et Boisdual, 1829)

(Fig. 1C)

Specimens examined: 1 female, Yongshil, 23-25. vii. 1990, K. Yahiro leg.; 1 female, Kaewol Bridge, 20. v. 1990, S. Nomura leg.; 1 male, Cheju Junior College, Cheju City, 19. v. 1990, M. T. Chûjô leg.; 1 female, Orimok, 18. v. 1990, M. T. Chûjô leg.

Distribution. Korea, China, Siberia, Japan (Hokkaido, Honshu, Shikoku, Kyushu).

4. *Carabus (Eucarabus) sternbergi sternbergi* Roeschke, 1898

(Fig. 1D)

Specimens examined: 1 female, Don-nae-ko, 27. vii. 1990, K. Yahiro leg.; 1 male 16 females, Kaewol Bridge, 20. v. 1990, S. Nomura leg.; 1 female, Orimok, 18. v. 1990, M. T. Chûjô leg.; 9 males 24 females, same locality as above, 20. v. 1990, S. Nomura leg.

Distribution. Korea.

5. *Carabus (Zsiocarabus) fiduciaris gisellae* (Csiki, 1927)

(Fig. 1E)

Specimens examined: 4 males 4 females, Ora-dong, 28. vii. 1990, K. Yahiro leg.; 3 males 5 females, Orimok, 20. v. 1990, S. Nomura leg.; 8 males 11 females, Cheju Junior College, Cheju City, 19. v. 1990, S. Nomura leg.; 6 males 2 females, same locality as above, 20. v. 1990, M. T. Chûjô leg.

Distribution. Korea.

Subfamily NEBRIINAE

6. *Nebria (Orientonebria) chinensis* Bates, 1872

(Fig. 1F)

Specimens examined: 11 males 18 females, Kaewol Bridge, 20. v. 1990, S. Nomura leg.; 1 male 3 females, same locality as above, 27. ix. 1990, M. T. Chûjô leg.; 1 male 2 females, Cheju Junior College, Cheju City, 20. v. 1990, M. T. Chûjô leg.; 1 female, Orimok, 8. v. 1990, M. T. Chûjô leg.; 1 female, Kwanum Temple, 29. ix. 1990, K. Morimoto leg.

Distribution. Korea, China, Japan (Honshu, Shikoku, Kyushu).

7. *Nebria (Paranebria) livida angulata* Banninger, 1949

(Fig. 1G)

Specimens examined: 1 female, Ora-dong, 27. ix. 1990, M. T. Chûjô leg.

Distribution. Korea (Cheju Is.)-new record, China, Siberia, Japan (Hokkaido, Honshu, Shikoku, Kyushu).

8. *Notiophilus impressifrons* Morawitz, 1862

(Fig. 1H)

Specimens examined: 1 female, Mt. Hallasan, 25. vii. 1990, K. Yahiro leg.

Distribution. Korea (Cheju Is.)-new record, China, Siberia, Europe, North America, Japan (Hokkaido, Rishiri Is., Honshu, Shikoku, Kyushu).

Subfamily SCARITINAE**9. *Scarites sulcatus* Oliver, 1795**

(Fig. 1I)

Specimens examined: 1 male 1 female, Ora-dong, 28. vii. 1990, K. Yahiro leg.

Distribution. Korea, China, Formosa, South East Asia, India, Japan (Honshu, Shikoku, Kyushu).

10. *Scarites terricola pacificus* Bates, 1873

(Fig. 1J)

Specimens examined: 1 female, Ihô Beach, 26. vii. 1990, K. Yahiro leg.; 1 female, Ora-dong, 28. vii. 1990, K. Yahiro leg.

Distribution. Korea, China, Formosa, Japan (Honshu, Shikoku, Kyushu).

Subfamily BEMBIDIINAE**11. *Tachyura exarata* (Bates, 1873)**

(Fig. 1K)

Specimens examined: 1 female, Ora-dong, 18. v. 1990, M. T. Chûjô leg.; 2 females, same locality as above, 21. v. 1990, M. T. Chûjô leg.

Distribution. Korea (Cheju Is.)-new record, China, Japan (Hokkaido, Honshu, Shikoku, Kyushu, Tsushima).

12. *Tachyura (Tachyura) fuscicauda* (Bates, 1873)

(Fig. 1L)

Specimens examined: 9 males 10 females, Ora-dong, 28. vii. 1990, M. T. Chûjô leg.; 6 males 10 females, same locality as above, 27. ix. 1990, M. T. Chûjô leg.

Distribution. Korea (Cheju Is.)-new record, China, Japan (Hokkaido, Honshu, Sado, Shikoku, Kyushu).

Subfamily PATROBINAE

13. *Archipatrobus flavipes* Motschulsky, 1864

(Fig. 2A)

Specimens examined: 1 female, Songsan, 19. v. 1990, M. T. Chûjô leg.

Distribution. Korea, China, Japan (Hokkaido, Honshu, Sado, Shikoku, Iki).

Subfamily PTEROSTICHINAE

14. *Lesticus (Trigonotomatina) magnus* (Motschulsky, 1860)

(Fig. 2B)

Specimens examined: 2 females, Yongshil, 23-25. vii. 1990, K. Yahiro leg.

Distribution. Korea, China, Formosa, Japan (Hokkaido, Honshu, Shikoku, Kyushu).

15. *Pterostichus (Rhagadus) quelpartensis* Habu, 1985

(Fig. 2C)

Specimens examined: 1 female, Mt. Hallasan, 25. vii. 1990, K. Yahiro leg.; 1 female, same locality as above, 25. vii. 1990, K. Yoshizawa leg.; 2 males 1 female, Mt. Hallasan, 25. vii. 1990, S. Kamitani leg.

Distribution. Korea (Cheju Is.).

16. *Trigonognatha (Myadinu) coreana* (Tschitscherine, 1895)

(Fig. 2D)

Specimens examined: 1 female, Kaewol Bridge, 26-28. vii. 1990, K. Yahiro leg.

Distribution. Korea (Cheju Is.)-new record, Japan (Honshu, Shikoku, Kyushu).

17. *Agonum (Nipponanchus) leucops* (Bates, 1873)

(Fig. 2E)

Specimens examined: 2 females, Don-nae-ko, 27. vii. 1990, K. Yahiro leg.; 1 male, Kaewol Bridge, 26-28. vii. 1990, S. Kamitani leg.

Distribution. Korea (Cheju Is.)-new record, Formosa, Japan (Hokkaido, Honshu, Shikoku, Kyushu).

18. *Colpodes (Metacolpodes) buchanani* Hope, 1831

(Fig. 2F)

Specimens examined: 1 female, Kaewol Bridge, 23. vii. 1990, S. Nomura leg.; 1 male, same locality as above, 26. vii. 1990, K. Morimoto leg.; 1 female, same locality as above, 26-28. vii. 1990, K. Yahiro leg.; 1 female, Don-nae-ko, 27. vii. 1990, K. Yahiro leg.; 1 male, Kwanum Temple, 29. ix. 1990, K. Morimoto leg.; 1 female, Songpanak, Mt. Hallasan, 28. ix. 1990, K. Morimoto leg.; 1 female, Mt. Hallasan, 25. vii. 1990, S. Nomura leg.

Distribution. Korea, China, Philippines, Java, Sumatra, South East Asia, India, North America, Japan (Hokkaido, Honshu, Shikoku, Kyushu, Okinawa, Kume Is., Keruma Is., Ishigaki Is.).

19. *Dicranoncus femoralis* Chaudoir, 1850

(Fig. 3G)

Specimens examined: 2 males 2 females, Kaewol Bridge, 26-28. vii. 1990, K. Yahiro leg.

Distribution. Korea (Cheju Is.)-new record, China, Formosa, Malay Peninsula, Burma, Nepal, India, Japan (Hokkaido, Honshu, Shikoku, Kyushu).

20. *Dolichus (Sphodrina) halensis* (Schaller, 1783)

(Fig. 3H)

Specimens examined: 1 male 1 female, Kuwanum Temple, 29. ix. 1990, M. T. Chûjô leg.; 1 female, same locality as above, 29. ix. 1990, K. Morimoto leg.; 1 male, Ora-dong, 24. vii. 1990, K. Yoshizawa leg.

Distribution. Korea, Palaearctic Region, Japan (Hokkaido, Honshu, Shikoku, Kyushu).

21. *Platynus (Pseudoplatynus) magnus* Bates, 1873

(Fig. 3I)

Specimens examined: 1 female, Songsan, 19. v. 1990, K. Morimoto leg.; 1 female, same locality as above, 19. v. 1990, M. T. Chûjô leg.; Kujwa, 19. v. 1990, K. Morimoto leg.; 1 male 1 female, Ora-dong, 27. ix. 1990, M. T. Chûjô leg.

Distribution. Korea, Formosa, Amur, Japan (Hokkaido, Honshu, Shikoku, Kyushu, Ryukyu).

Subfamily ZABRINAE

22. *Amara (Curtonotus) macronota macronota* Solsky, 1875

(Fig. 3J)

Specimens examined: 1 male, Songsan, 19. v. 1990, M. T. Chûjô leg.

Distribution. Korea (Cheju Is.)-new record, China, Siberia.

Remarks. This species is closely related with *Amara macronota ovalipennis* Jedlicka from Japan (Hokkaido, Honshu, Shikoku, Kyushu).

Subfamily HARPALINAE

23. *Anisodactylus (Anisodactylus) punctatipennis* Morawitz, 1862

(Fig. 3K)

Specimens examined: 1 female, Orimok, 18. v. 1990, M. T. Chûjô leg.; 1 male 2 females, Kaewol Bridge, 24. vii. 1990, K. Yoshizawa leg.; 1 male, same locality as above, 26. vii. 1990, S. Nomura leg.; 1 female, 26-28. vii. 1990, same locality as above, S. Kamitani leg.

Distribution. Korea, China, Japan (Hokkaido, Honshu, Shikoku, Kyushu).

24. *Harpalus (Pseudoophonus) roninus* Bates, 1873

(Fig. 3L)

Specimens examined: 1 male, Cheju Junior College, 20. v. 1990, M. T. Chûjô leg.; 1 female, Songpanak, Mt. Hallasan, 28. ix. 1990, K. Morimoto leg.

Distribution. Korea, China, Formosa, Japan (Honshu, Kyushu, Tsushima).

25. *Harpalus (Acardystus) rubefactus* Bates, 1873

(Fig. 3M)

Specimens examined: 1 male, Cheju Junior College, 20. v. 1990, M. T. Chûjô leg.

Distribution. Korea (Cheju Is.)-new record, China, Japan (Honshu).

26. *Bradycellus (Desbordesius) laeticolor* Bates, 1873

(Fig. 4A)

Specimens examined: 1 male, Tacheon-dong, Songdang-ri, 28. ix. 1990, K. Morimoto leg.; 3 males 4 females, Songpanak, Mt. Hallasan, 28. ix. 1990, K. Morimoto leg.; 1 female, Kwanum Temple, 29. ix. 1990, K. Morimoto leg.

Distribution. Korea (Cheju Is.)-new record, China, Formosa, Japan (Honshu, Shikoku, Kyushu).

Subfamily LICININAE

27. *Diplocheila zeelandica* (Redtenbacher, 1868)

(Fig. 4B)

Specimens examined: 1 female, Ora-dong, 24. vii. 1990, K. Yoshizawa leg.; 1 female, Kaewol Bridge, 26. vii. 1990, K. Yoshizawa leg.

Distribution. Korea, China, Formosa, Japan (Hokkaido, Honshu, Shikoku, Kyushu, Okinawa).

Subfamily PANAGAEINAE

28. *Dischissus mirandus* Bates, 1873

(Fig. 4C)

Specimens examined: 1 female, Don-nae-ko, 27. vii. 1990, K. Yahiro leg.

Distribution. Korea (Cheju Is.), Formosa, Japan (Honshu, Shikoku, Kyushu, Ryukyu).

Subfamily CALLISTINAE

29. *Chlaenius (Chlaenius) pallipes* Gebler, 1823

(Fig. 4D)

Specimens examined: 1 male, Ora-dong, 24. vii. 1990, K. Yoshizawa leg.

Distribution. Korea, China, Japan (Hokkaido, Honshu, Shikoku, Kyushu).

30. *Chlaenius variicornis* Morawitz, 1863

(Fig. 4E)

Specimens examined: 1 male, Ora-dong, 18. v. 1990, S. Nomura leg.; 1 female, same locality as above, 21. v. 1990, S. Nomura leg.; 1 female, Ora-dong, 27. ix. 1990, M. T. Chûjô leg.

Distribution. Korea (Cheju Is.)-new record, China, Japan (Hokkaido, Honshu, Shikoku, Kyushu).

Subfamily LEBIINAE

31. *Anchistu binotata* (Dejean, 1825)

(Fig. 4F)

Specimens examined: 1 female, Kaewol Bridge, 26. vii. 1990, S. Nomura leg.; 1 female, same locality as above, 26-28. vii. 1990, K. Yahiro leg.; 3 males 3 females, Yongshil, 24. vii. 1990, K. Morimoto leg.; 1 male 2 females, Orimok, 27. vii. 1990, K. Morimoto leg.

Distribution. Korea. (Cheju Is.)-new record, China, Formosa, Philippines, Borneo, Java, Sumatra, Burma, India, Mariana Is., New Guinea, Japan (Kyushu, Satsunan, Ryukyu).

32. *Lebia (Poecilothuis) retrofusiutu* Motschulsky, 1864

(Fig. 4G)

Specimens examined: 2 males 2 females, Orimok, 27. vii. 1990, K. Morimoto leg.; 1 female, same locality as above, 27. vii. 1990, S. Nomura leg.; 1 female, Kaewol Bridge, 27. vii. 1990, M. T. Chûjô leg.; 1 male 1 female, same locality as above, 27. ix. 1990, K. Morimoto leg.; 1 female, Kwanum Temple, 29. ix. 1990, K. Morimoto leg.; 1 female, Ora-dong, 21. v. 1990, K. Morimoto leg.

Distribution. Korea, Japan (Hokkaido, Honshu, Shikoku, Kyushu).

33. *Lachnolebia cribricollis* (Morawitz, 1862)

(Fig. 4H)

Specimens examined: 1 male, Mt. Hallasan, 25. vii. 1990, K. Morimoto leg.

Distribution. Korea, China, Siberia, Japan (Hokkaido, Honshu, Shikoku, Kyushu).

Subfamily ZUPHIINAE

34. *Guleritu (Guleritu) orientulis* Schmidt-Göbel, 1846

(Fig. 4I)

Specimens examined: 2 females, Don-nae-ko, 27. vii. 1990, K. Yahiro leg.

Distribution. Korea, China, Formosa, Malay Peninsula, Sumatra, Java, Burma, India, Japan (Honshu, Shikoku, Kyushu).

35. *Plunetes (Plunetes) puncticeps* Andrewes, 1919

(Fig. 4J)

Specimens examined: 1 male, Ora-dong, 24. vi. 1990, K. Yoshizawa leg.

Distribution. Korea, China, Formosa, Japan (Honshu, Shikoku, Kyushu, Satsunan).

Family BRACHINIDAE

36. *Pheropsophus jessoensis* Morawitz, 1862

(Fig. 4K)

Specimens examined: 12 males 14 females, Don-nae-ko, 27. vii. 1990, K. Yahiro leg.; 3 males 3 females, Ora-dong, 24. vii. 1990, K. Yahiro leg.; 3 males 1 female, Cheju Junior College, Cheju City, 1. v. 1990, S. Nomura leg.; 3 males 4 females, same locality as above, 20. v.

1990, M. T. Chûjô leg.; 2 males 3 females, Kaewol Bridge, 20. v. 1990, S. Nomura leg.; 1 male, Songsan, 19. v. 1990, K. Morimoto leg.

Distribution. Korea, China, Japan (Hokkaido, Honshu, Shikoku, Kyushu, Yaku Is., Amami Ôshima Is., Tokara Is.).

37. *Brachinus scotomedes* Redtenbacher, 1868

(Fig. 4L)

Specimens examined: 15 males 14 females, Don-nae-ko, 27. vii. 1990, K. Yahiro leg.

Distribution. Korea (Cheju Is.)-new record, China, Formosa, Japan (Hokkaido, Honshu, Shikoku, Kyushu).

Acknowledgements

We wish to express our hearty thanks to Director Culator Yoon Kee Kim, Senior Researcher Seong Jin Kang and Researcher Sei Ho Jung of Cheju-do Folklore and Natural History Museum, for their kind help on our collecting trip on Chejudo Island. Our cordial thanks are due to Prof. Katsura Morimoto and Associate Prof. Osamu Tadauchi of the Entomological Laboratory, Faculty of Agriculture, Kyushu University for their continuous guidance and valuable advices. We are also much indebted to Associate Prof. Michitaka Chûjô of Hikosan Biological Laboratory, Kyushu University, Assistant Prof. Shûhei Nomura of the Entomological Laboratory, Faculty of Agriculture, Kyushu University and Dr. Ryôsuke Ishikawa of Faculty of Science, Tokyo Metropolitan University for their kind help and advices in various ways for this work.

References

- Anonym, 1968. Animals in Mt. Hanlasan, V. *Rep. Acad. Surv. Mt. Hanlasan*: 221-297. Culture and Information Ministry (R. O. K.).
- Breuning, S. V., 1927. Monographie der Gattung *Calosoma* Web. 1 Teil. *Koleopt. Rundsch.*, 13 (4/5), (6): 129-232.
- Breuning, S. V. 1932-1937. Bestimmungs-Tabellen der europäischen Coleopteren. 104-1 10 Hefte. Monographie der Gattung *Carabus* L. Troppau.
- Cho, P. S., 1963. Insects of Quelpart Island (Cheju-do). *Hum. Sci. Nat Sci. Korea Univ.*, 6: 159-242.
- Csiki, E., 1927. *Coleopterorum Catalogus auspiciis et auxilio W. Junk editus a A. Schenkling*. Pars 91: Carabidae: Carabinae I. W. Junk, Berlin.
- Habu, A., 1985. Two new species of *Pterostichus* from Quelpart Island, Korea (Coleoptera, Carabidae). *Ent. Rev. Japan*, 60 (2): 73-79.
- Hauser, G., 1921. Die *Damaster-Coptolabrus-Gmppe* der Gattung *Carabus*. *Zool. Jahrb. Abt. Syst.*, 45: 1-395.
- Imura, Y., and K. Kezuka, 1992. Carabid beetles of the southern part of the Korean Peninsula. *Illustrations of selected insects in the world. Series B (Coleoptera)*, 3: 33-51. Mushi-sha, Tokyo.

- Jeannel, R., 1940. Les Calosomes (Coleoptera Carabidae). *Mém. Mus. Hist. nat., Paris*, (n. s.), 13: 1-240.
- Komiya, K., 1971. Report on the survey of insects, IX. In: Report on the academic survey to Is. Chejudo, Republic of Korea. *Res. Bull. Plant Prot.*, 14: 59-67.
- Kwon, Y. J., and S. M. Lee, 1984. *Insecta Koreana* Ser. 4, Classification of the Subfamily Carabinae from Korea (Coleoptera: Carabidae). 138 pp., 107 plates., Seoul.
- Kwon, Y. J., and S. M. Lee, 1986. *Insecta Koreana* Ser. 6, Check list of superfamily Caraboidea from Korea (Coleoptera). 141 pp., Seoul.
- Lapouge, G. de, 1911. Carabes nouveaux de l'île Quelpart. *Misc. ent.*, 19: 1-7.
- Lapouge, G. de, 1924. Calosomes nouveaux ou mal connus. *Misc. ent.*, 28: 29-36.
- Lee, C. E., and Y. J., Kwon, 1974. Coleoptera of Quelpart Island (Cheju-do) part 1. *Nature & Life*, 4: 27-52.
- Lee, Y. I., W. T. Kim & D. H. Kim, 1985. Insect fauna of Mt. Halla. In *Rep. acad. Surv. Hallasan (Mt.) Nat. Pres.*: 351-455. (In Korean)
- Mori, T., 1928. Conspectus for terrestrial animals of Is. Saishudo. *Bunkyo no Chosen*, 38: 55-60.
- Nakane, T., 1977. The Carabinae (Coleoptera, Carabidae) from Quelpart Island, South of Korea. *Bull. Natn. Sci. Mus., Ser. A (Zool.)*, 3 (4): 241-243.
- Okamoto, H., 1924. The insect fauna of Quelpart Island (Saishiu-to). *Bull. Agr. Exp. Stat. Gov. Gen. Chos.*, 1(2): 47-233.
- Paik, J. C., 1988. Note on some Carabid-beetles (Coleoptera: Carabidae) from Jeju Island (Carabidae of Korea, I). *Korean J. Ent.*, 18(4): 241-249.
- Reitter, E., 1886. Bestimmungs-Tabelle der europäischen Coleopteren. 34. Heft. Carabidae. 1. Abtheilung: Carabini. **Brünn**.
- Satô, M. & S. Saitô, 1989, Coleoptera, Carabidae and Brachinidae, In Hirashima, Y. (ed), *A Check List of Japanese Insects, Fukuoka*, 1: 199-236.
- Tatum, T., 1847. Description of two new species of *Carabus* from Asia. *Ann. Mug. nat. Hist.* 20(130): 14-15.




Fig. 1. Dorsal aspects. A, *Damaster smaragdinus monilifer* (Tatum); B, *D. jankowskii quelpartianus* (Breuning); C, *Hemicarabus tuberculatus* (Dejean et Boisduval); D, *Carabus sternbergi sternbergi* Roeschke; E, *C. fiduciaris gisellae* (Csiki); F, *Nebria chinensis* Bates; G, *N. livida angulata* Banninger; H, *Notiophilus impressifrons* Morawitz; I, *Scarites sulcatus* Oliver; J, *S. terricola pacificus* Bates; K, *Tachyura exarata* (Bates); L, *T. fuscicauda* (Bates).




Fig. 2. Dorsal aspects. A, *Archipatrobus flavipes* Motschulsky; B, *Lesticus magnus* (Motschulsky); C, *Pterostichus quelpartensis* Habu; D, *Trigonognatha coreana* (Tschitscherine); E, *Agonum leucops* (Bates); F, *Colpodes buchanani* Hope; G, *Dicranoncus femoralis* Chaudoir; H, *Dolichus halensis* (Schaller); I, *Platynus magnus* Bates; J, *Amara macronota macronota* Solsky; K, *Anisodactylus punctatipennis* Morawitz; L, *Harpalus roninus* Bates; M, *Harpalus rubefactus* Bates.




Fig. 3. Dorsal aspects. A, *Bradycellus laeticolor* Bates; B, *Diplocheila zeelandica* (Redtenbacher); C, *Dischissus mirandus* Bates; D, *Chlaenius pallipes* Gebler; E, *C. variicornis* Morawitz; F, *Anchista binotata* (Dejean); G, *Lebia retrofasciata* Motschulsky; H, *Lachnolebia cribricollis* (Morawitz); I, *Galerita orientalis* Schmidt-Göbel; J, *Planetes puncticeps* Andrewes; K, *Pheropsophus jessoensis* Morawitz; L, *Brachinus scotomedes* Redtenbacher.